







Where there is a need, Dana finds a better way.

A new era of mobility is upon us.

Emissions regulations and government policies are manifesting at an ever-increasing pace, and visions of vehicles that reduce operating costs while enhancing productivity and safety are accelerating the need for alternative propulsion solutions. For over 20 years, our group of highly focused engineers has been dedicated to research and development of new technology solutions aimed at electrification.

We have built a broad portfolio of award-winning, patented technologies, making us a leader in electrification.

Why should you rely on Dana? Solutions designed, engineered, and manufactured for maximum efficiency.

We approach electrification with a trained eye and an insightful, innovative perspective, utilizing market synergies to provide an advantage in electrifying offerings across multiple applications.

A component is only as good as the system in which it operates. That's why we take a systems-focused approach, seamlessly integrating our components into complete electrified systems.

We have an in-house, multi-disciplinary team of system solutions engineers who provide turnkey software and controls for our entire portfolio of technologies. This in-house knowledge and integration produces solutions that provide enhanced performance, packaging optimization, and reduced system weight. All of which results in savings to your bottom line.













OFF-HIGHWAY VEHICLES

Off-Highway Drive and Motion Technologies to meet the needs of the Heavy Industry and Steel Sectors

Dana offers an array of solutions for industrial processes in heavy industry sectors such as Steel, Sugar and Cement.

Covering all applications concerned with steel production, going from raw material handling to semi-finished castings, steel wire, tubes, plates and coils, Dana provides components for equipment used in countless metallurgical processes.

Dana also provides solutions for a wide range of applications related to sugar and alcohol production.

Starting with raw material handling ('sugar cane') to final distribution from the production plant. In the cement-manufacturing industry, the range of solutions available from Dana starts from quarrying and continues through the processes required to obtain cement and its distribution from the cement works.







Market-Driven Innovations

We deliver innovative technologies to meet worldwide customer demands. By anticipating market trends,

Dana uses industry expertise to deliver product solutions to help customers achieve their goals.



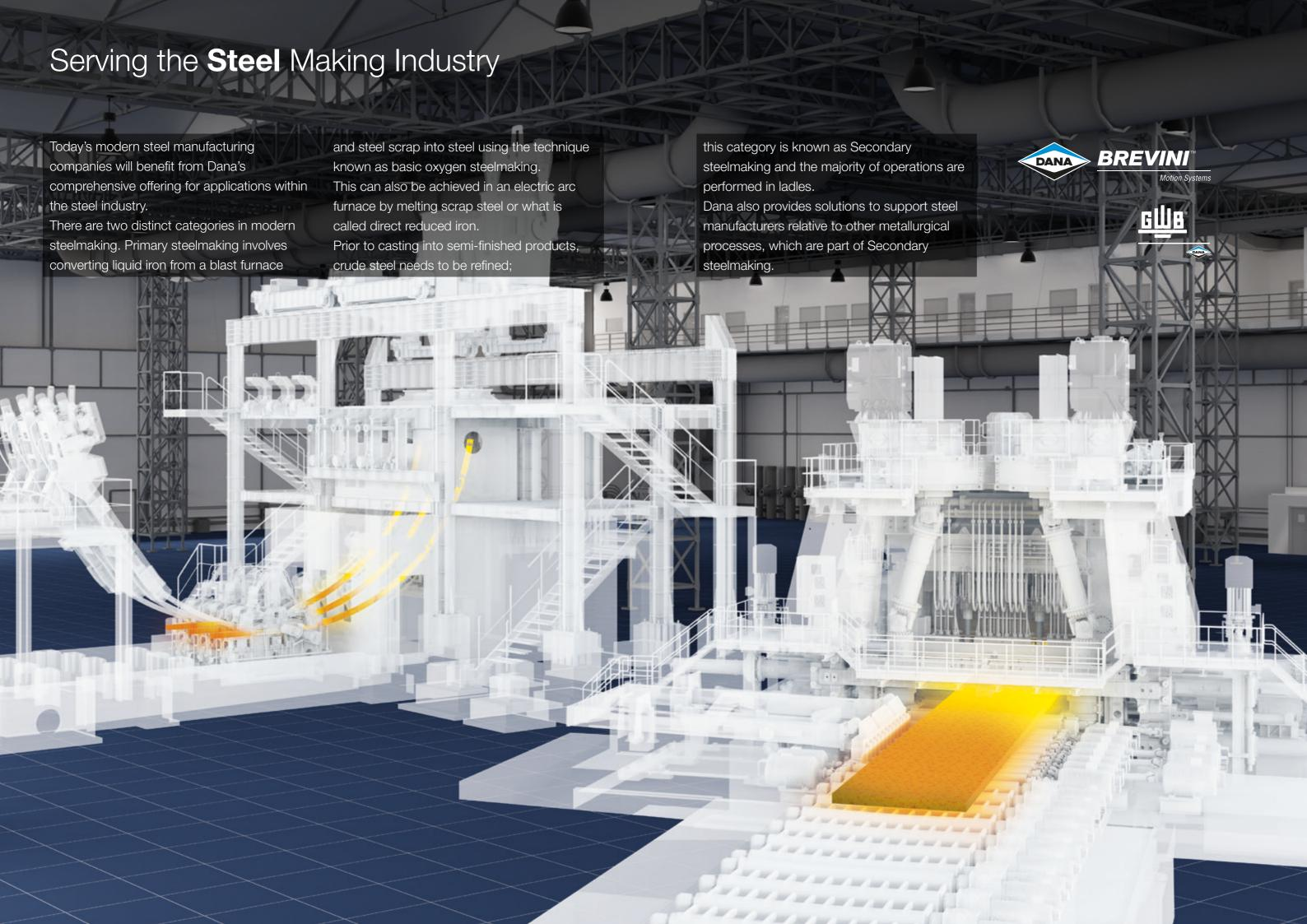








Global Support



Powering Steel Transformation from within

Calender

A calender is a series of hard pressure rollers used to finish or smooth a metal sheet, also used in industries transforming plastics or rubber. There are various types of calender with two, three or four rollers driven customarily by hydraulic motors and planetary gearboxes.

Whereas metal sheets can be heated prior to processing, some calender rolls are themselves heated or cooled according to the process and the physical characteristics of the material being processed.

Bending Machine

A bending machine is used for the plastic deformation of a metal sheet. Performed cold or hot, deformation results in a curvature of the sheets themselves. For tube making, the sheets are preheated in an oven and bent to form a tube, welding the two ends together. The rollers are driven by transmissions (usually planetary) with either hydraulic or electric motors. The bending machines are sized according to the maximum thickness and width of the sheet metal, maximum bending radius and minimum number of passes.

Brevini™ Industrial Planetary **Gearboxes - S Series**

Modular concept

Extensive ratio range

Supports torque range up to 2200 kNm

Spheroidal graphite cast iron housing High efficiency

Diverse low-speed shaft options

Premium sealing Low noise

Brevini™ Plano Helical Gearboxes - High Power Series

Extensive ratio range

Supports torque range up to 2200 kNm

Increased thermal capacity due to shared oil chamber

Spheroidal graphite cast iron housing

High efficiency

Diverse low-speed shaft options

Premium sealing

Low noise

Customized male shaft with keyway

Brevini™ Helical Gearbox TS Series

Dedicated design

Shape and cost customization

Double output drive

Forced lubrication (and cooling) on board in

case of need

Extensive ratio range

Supports torque range up to 1300kNm

Spheroidal graphite cast iron housing

Diverse low speed shaft options and quantity of shafts

Reliable operation

GWB® Cardan Shaft

Complete product range featuring flange/swing diameter from 120 to 1300 mm


Superior bearing life

High torque capacity

Designed for ease of maintenance with

Engineered to withstand harsh conditions, proven with more than a 75-year history on the market

Minimized total cost of ownership



Powering **Steel** Transformation from within

Straightener

Straightener machines are used in the continuous casting process. During continuous casting, molten steel is solidified into semi-finished billets, blooms or slabs for subsequent rolling in finishing mills. Liquid steel is transferred using a ladle to the casting machine. When the casting operation starts, the sliding shutter at the bottom of the ladle is opened and the steel flows at a controlled rate into the tundish and from the tundish into one or more molds. Straighteners ensure the semi-finished product is straight and, by controlling the speed of the steel as it runs

through the rollers, optimizes the quality of the billet, bloom or slab. In most cases straighteners are made by the manufacturers of the continuous casting system. The configuration of the straighteners can differ according to size depending on the product to be straightened (billet, bloom or slab). Different products and relevant sizes define the number of rolls, how many are to be driven and the electric motor power. Gearboxes are generally equipped with cooling coils to cool down the gearbox oil.



Brevini[™] Plano Helical Gearboxes – Compact Drives

Light, compact solution
Spheroidal graphite cast iron housing
Supports torque range up to 40 kNm
High efficiency
Premium sealing
Easy to assemble/disassemble

Brevini EvoMax[™] Gearbox

Complete drive system including base and bed plate

Supports torque range up to 1300 kNm Spheroidal graphite cast iron housing

High efficiency

Premium sealing

Reliable operation

Low noise

GWB® Cardan Shaft

Complete product range featuring flange/ swing diameter from 120 to 1300 mm


Superior bearing life
High torque capacity

Tilgit torque capacity


Designed for ease of maintenance with service-free option

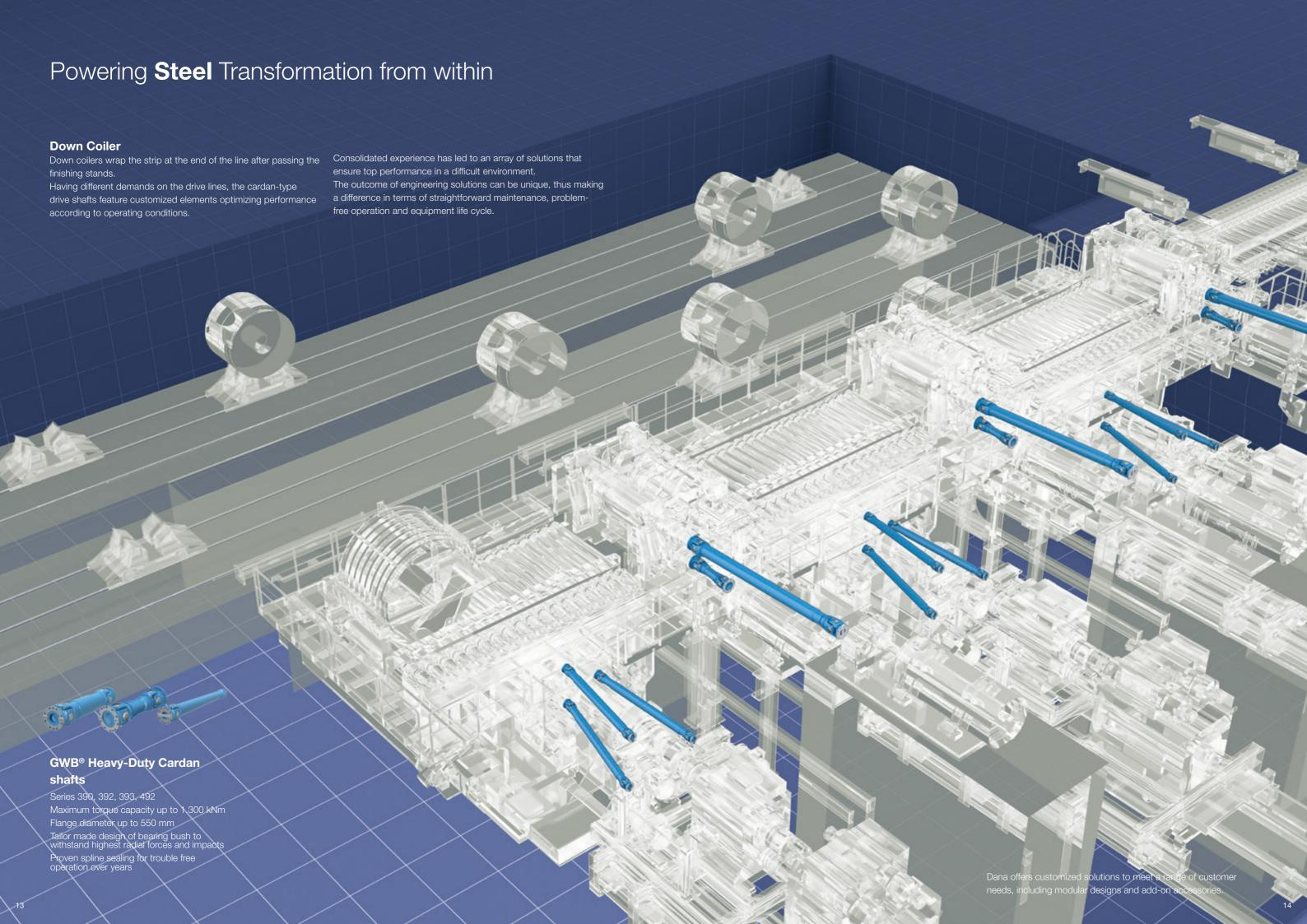
Engineered to withstand harsh conditions, proven with more than a 75-year history on the market

Minimized total cost of ownership



Straightener






Solutions for **Sugar** Manufacturers

Dana develops a range of solutions for sugar refineries, in particular with regard to raw sugar cane and sugar beet processing. With years of experience in this industry, Dana has built up a reputation as a supplier and partner to those companies requiring production efficiency, equipment reliability and advanced technologies tailored to their needs.

Ranging from thickeners, crystallizers and clarifiers to the rollers at the sugar mill, Dana provides solutions for a substantial part of the sugar manufacturing process and can support companies with technical consultancy and cater for ongoing service requirements throughout the world.



A Key Element for **Sugar** Processing at every step of the way

Clarifier – Vertical Crystallizer - Thickener

The principal task of a clarifier, also known as a juicer, is the separation of solids from the sugar cane liquid in order to minimize impurities and thereby obtain the purest juice possible. Juice is heated to help kill natural enzymes; flocculants are added as well as lime which brings the juice to a neutral pH value, a vital factor in sugar processing. While the impurities precipitate to the bottom of the clarifier, the clear juice flows off the top part of the vessel towards the next crystallization phase.

Crystallization is achieved inside the crystallizer, where by means of an artificial process, sugar is transformed from its liquid form into a solid crystallized structure. This takes place immediately after evaporation of the clarified juice, which turns into syrup which is boiled at low temperatures under a partial vacuum. Crystals begin to grow and the resulting mixture of raw sugar

crystals and molasses is called massecuite. The most efficient solution is a vertical crystallizer where the massecuite flows vertically from top to bottom. Vertical crystallizers are found in both the beet and cane sugar industries. Separation of the molasses from the sugar crystals takes place in a centrifuge. On both applications, the gearboxes allow for slow turning of the rake. This is also true for similar applications within heavy industry such as thickeners, that follow the same working principle.

Thickeners are predominantly found in mining or the cement industry, where they are used to separate solids from the fluid. Once the solids reach around 50% density, they are discharged from the thickener by a pump. The clear liquid overflows at the top of the thickener and is pumped away.







Brevini[™] Industrial Planetary Gearboxes – S Series

Double torque arm with load cell included as option for the electric driven

Modular concept

Extensive ratio range

Supports torque range up to 2200 kNm Increased thermal capacity due to large

bevel set

Spheroidal graphite cast iron housing


High efficiency

Diverse low-speed shaft options

Premium sealing

Low noise

IEC flanges up to 355 size



A Key Element for Sugar Processing at every step of the way

Sugar Mill - Multiple Drive

When the sugar cane reaches the sugar mill, it is shredded to break down the fibrous stalks and burst open the juice cells. Subsequently the raw material is crushed using multiple roller drives. This enables the extraction of the molasses, a black treacly substance, leaving the fibrous leftovers, which are used to fuel the mill's furnaces. Performed annually, shortly after the harvesting of sugar cane, this process can last anything up to six months. Once the juices are separated, any impurities are removed in a clarifier.

Sugar Mill - Multiple Drive







GWB® Cardan Shaft

Superior bearing life

Designed for ease of maintenance with service-free option

proven with more than a 75-year history on the market proven with more than a 75-year history on the market proven with more than a 75-year history on the market proven set to with same the will be the market proven set to with same the will be the market proven set to with same the will be the market proven set to with same the will be the market proven set to with same the will be the market proven set to with same the will be the market proven set to with same the will be the will be the market proven set to with set to with set to with set to with set to will be the will Engineered to withstand harsh conditions,

Minimized total cost of ownership

Gearboxes - S Series

Brevini™ Industrial Planetary

Double torque arm with load cell included as option for the electric driven

Modular concept

Extensive ratio range

Supports torque range up to 2200 kNm

Spheroidal graphite cast iron housing

Diverse low-speed shaft options

Premium sealing

Low noise IEC flanges up to 355 size



Brevini™ Plano Helical Gearboxes - High Power Series

Extensive ratio range


Supports torque range up to 2200 kNm Increased thermal capacity due to shared oil chamber


Spheroidal graphite cast iron housing High efficiency

Diverse low-speed shaft options Premium sealing

Low noise

Customized male shaft with keyway






The Strongest Solutions at the heart of **Cement** Manufacturing

Milling and Grinding

Once the nodular clinker issues from the sintering furnace, it needs to be ground down into a fine powdery substance. This can be done using different milling or grinding equipment: horizontal mills, hydraulic roller presses or vertical roller mills. Horizontal mills, which are essentially large cylinders rotating horizontally or at a slight angle, mostly contain steel balls, although some mills use ceramic or rubber balls, which reduce

the clinker to powder through impact and attrition. Hydraulic roller presses use two rollers, one of which is fixed, the other is adjusted using hydraulic pressure. Material is crushed as it passes between the rollers to the desired particle size. Vertical roller mills reduce material using the principle of mill stones, whereby vertical pressure exerted by the rollers, as they rotate in a circle, grind the clinker by crushing it onto the horizontal disc beneath.



Brevini EvoMax[™] Gearbox

Complete drive system including base and bed plate


Supports torque range up to 1300 kNm Spheroidal graphite cast iron housing

High efficiency

Premium sealing

Reliable operation

Low noise





Global Identity

We leverage our global expertise to deliver **premium quality**, technically advanced, and cost-effective solutions - all designed to meet the specific needs of our customers.

Local and Fast

Our network of Service and Assembly Centers and sales offices provide **local support** and expertise for our customers. Our local inventory and assembly capabilities deliver the right product to you at the right time.

Technical Consulting

Dana recognizes that every customer has individual needs. Our engineers discuss the requirements of each customer in detail, calling on their in-depth knowledge of global industrial markets to **develop the right solution**.

Extensive Product Range

Our portfolio of world-class solutions meets the needs of more than 20,000 customers around the world today through standard and customized products that can meet most requirements.

Solutions Provider

Dana's experienced team can match **technologies and key components** together to deliver industrial system solutions that integrate seamlessly into your application, improving performance, and simplifying your supply base.

Lifetime Support

Our global network of Service and Assembly Centers support you throughout the **lifetime of your application** with a wide and flexible portfolio of cost-effective solutions.

Customization

We **collaborate with our customers** to define your specific application requirements and provide fully customized, tailor-made solutions that check all the boxes for performance, reliability, and efficiency.

Today and Tomorrow

Our culture of continuous improvement drives us to deliver best-in-class **reliability and performance** through cost-effective solutions available today while developing advanced technologies for the future.



Market-Driven Innovation

Off-Highway Performance Expectations

Safety

Productivity

Maneuverability

Durability

Serviceability

Total Cost of Ownership

About Dana Incorporated

Dana is a leader in the design and manufacture of highly efficient propulsion and energy-management solutions for all mobility markets across the globe.

The company's conventional and clean-energy solutions support nearly every vehicle manufacturer with drive and motion systems, electrodynamic technologies, thermal, sealing, and digital solutions.

About Dana Off-Highway Drive and Motion Systems

Dana delivers fully optimized solutions to customers in the construction, agriculture, material handling, mining, and industrial markets.



Dana.com/oh Dana-industrial.com/contact-us

Application Policy

Capacity ratings, features, and specifications vary depending upon the model and type of service. Application approvals must be obtained from Dana; contact your representative for application approval. We reserve the right to change or modify our product specifications, configurations, or dimensions at any time without notice.

